


259, North 90th street, Fifth Settlement, New Cairo, Egypt.

19667 / 01014441112/ 01014441113 info@capitaldevelopmentseg.com www.lagunabaysokhna.com

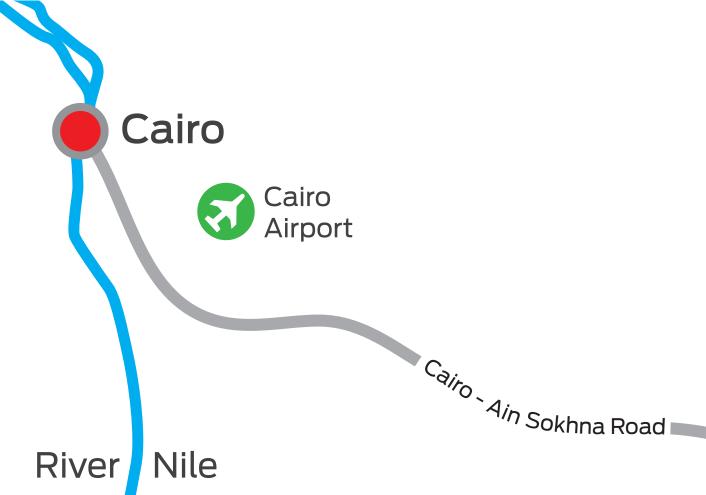




More of everything



Convenience



LOCATE YOUR WISHES

This particular spot in Sokhna is known for its breezy pleasant weather all year round making it an ideal destination for water sports and other activities.

minutes

Laguna Bay Sokhna is just 75 minutes away from Cairo (Km 93 Suez – Zaafarana Road), close enough to Cairo yet far enough from the crowd and noise of the city to leave you relaxed by the beautiful shores of the Red Sea. And specifically, with the inauguration of the new highway between the Sokhna and Zaafarana toll stations – the road to Laguna Bay Sokhna will take less time and will provide better safety.



Club House

Indoor Swimming Pools



Twin Islands

Jungle Pool

Kids Area

Theater Park

4


Infinity Pool

DISCOVER FASCINATION

Laguna Bay Sokhna is laid out on 600,000 square meters of land with 1.5 KM beachfront. The project has been uniquely designed to ensure a spectacular sea view for almost all units. Positioned over four levels, each unit has a special vantage point overlooking our brilliant landscaping, water features, and the open sea.


BYblos Arena













Surroundings























SELECT YOUR DREAM

CHALET | TOWN HOUSE | PENT HOUSE | TWIN HOUSE | VILLA

Laguna Bay Sokhna offers a variety of options to suit every need. Six different types of units have been planned and designed to provide space and flexibility, and have been smartly situated to enjoy spectacular view of the sea and exotic landscape.

CHALET

A cozy 120 sqm chalet, yet cleverly designed for optimum use of space. Units are available in ground floor, first floor and second floor. Ground floor chalets enjoy a private garden, and second floor chalets enjoy the use of the roof.

120m²

CHALET

A spacious 160 sqm chalet, suited for practical family use. Units are available in ground floor, first floor and second floor. Ground floor chalets have access to a private garden, and second floor chalets benefits from the use of the roof.

160m²

TOWN HOUSE

A 200 sqm town house, laid over two levels with a spacious garden and a private entrance.

200m²

A 200 sqm single level unit, with a panoramic façade overseeing the resort landscape and enjoying a magnificent sea view. Units are available on the second floor with a separate entrance.

TWIN HOUSE

PENT

HOUSE

250m²

A semi-detached villa with a private garden and a beautiful layout to accommodate all family needs.

An individual 320 sqm villa, elegantly designed to provide unique privacy and pleasure.

VILLA

320m²



CHALET 120



CHALET 160



TOWN & PENT HOUSE



TWIN HOUSE



VILLA



and even **more**...